


GECAS is a preeminent aircraft asset manager & financier

- 1,300+ owned and 300 managed aircraft in fleet
- Deep experience and domain knowledge
- Best-in-class technical department
- Global distribution capability and scale
- Longstanding customer relationships
- Structured finance and capital markets skills for large, valueadded transactions
- Pricing discipline and proactive portfolio focus
- Broad array of products a lessor <u>and</u> a financier
- Backed by the GE brand





Positioned for continued growth...



Growing global demand for aircraft

			# A/C	# A/C to	10%
Region	Pop (MM)	# A/C*	MM Pop	Equal US	of Gap
US	296	6,564	22.2	0	0
China	1,308	741	0.6	28,253	2,285
India	1,084	155	0.1	23,875	2,387
M. East	261	507	1.9	5,272	527
E. Europe	125	469	3.8	2,301	230

At 10% of US ratio there is still a huge need for aircraft over the next 10 years driven by rapid per capita GDP and traffic growth

India 24%



Europe / Middle East - 7% Americas - 7% Asia (ex-India/China) - 6%

India growth opportunity ... air versus rail

MUMBAI - DELHI by Railroad





• Trip time: 23 hours

First class fare: USD **\$78**

Second class fare: USD **\$41**

Seats per day: 20,500

MUMBAI - DELHI by Air





• Trip time: < 90 minutes

AIR DECCAN

2005 LCC fare:

USD **\$67**

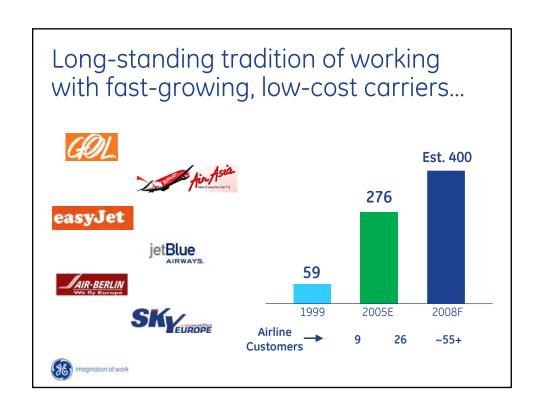
2004 Network fare:


USD **\$208**

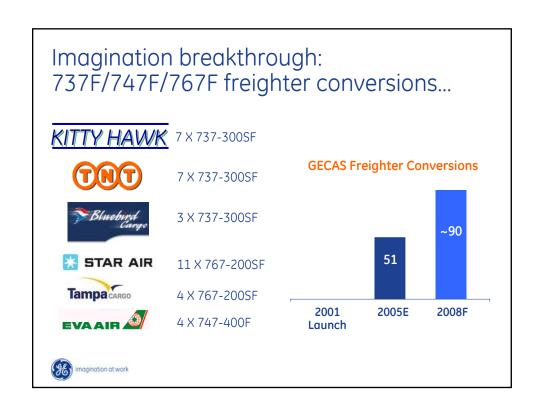
Seats per day: (all carriers)

5,500









Growing engine leasing to include spare parts financing & optimization...

Engine Leasing

- 400+ engines owned and managed
- All makes and models
- · Services include:
 - Operating Leases
 - Short-Term Rentals
 - Loans
 - Pool Access
 - Exchanges





Aircraft Component Management

- Up-front cash
- Avoid future inventory purchases
- Cost reductions
- Predictable fixed costs
- Improved service levels
- Performance guarantee

Net inventory	1	20-40%
Flight delays	1	20-30%
Service level	1	10-15%
Costs	1	5-10%



The leading aircraft asset manager...



Remarketing expertise

Aircraft Placements Since 9/11

400 New aircraft delivered/placed

540 Scheduled/unscheduled roll-off placed

940 Aircraft placed globally (>75% with non-US clients)

Through 3Q 2005

Continuing to redeploy assets outside the U.S.



65 Airbus & Boeing narrowbodies redeployed/sold -- Lowers exposure \$1B by end 2006



Combined 24 Boeing 737s redeployed by end 2005

2006 Placements

80 new orders deliver in '06 -- 96% placed (3 Embraer 190s remain) 62 scheduled roll-offs -- 82% placed (11 remain)



